

NEW PRODUCT INFORMATION

HF/50MHz TRANSCEIVER

IC-7410



Icom proudly announces the debut of the new HF/50MHz transceiver IC-7410. The IC-7410 has been designed as an HF/50MHz specialized rig with excellent performance and features in this category. The appearance and operability of the IC-746PRO/7400 has been mostly been retained to maintain the familiarity in usability from old to new. The IC-7410 employs high grade DSP unit and double conversion super-heterodyne system developed from the latest technology used in our higher grade rigs such IC-7800/7700/7600 series. In addition, the IC-7410 comes with a built-in 15kHz 1st IF filter and can accept up to two optional filters (3kHz/6kHz). When used with these 1st IF filters, narrow mode signals such as the CW and SSB modes are protected from adjacent strong signals.

MAJOR SELLING POINTS

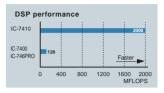
- □ +30dBm 3rd order intercept point (in 14MHz band)
- □ Double conversion superheterodyne system improves inband IMD characteristics
- ☐ 32-bit floating point DSP unit
- ☐ Built-in 15kHz first IF filter and optional 3kHz and 6kHz first IF filters
- ☐ Large monochrome LCD display
- □ ±0.5ppm frequency stability
- ☐ Built-in simple band scope
- ☐ Built-in automatic antenna tuner
- ☐ All mode (SSB/CW/RTTY/AM/FM)
- □ Optional RS-BA1 for IP remote control

FEATURES

Faster DSP unit and in-house DSP expertise

The IC-7410 employs a much higher speed DSP unit compared to the IC-746PRO/7400's DSP unit. The AD/DA converter AK4620B allows for a high dynamic range and superior S/N ratio.

The Icom in-house DSP expertise is the result of more than ten years accumulated technical know-hows. We know how to bring out the best performance of the DSP and various digital functions.





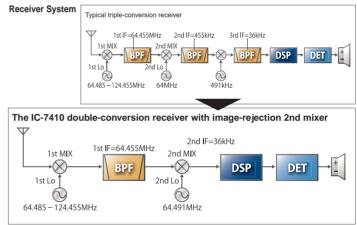
<DSP unit> ADSP-21369 Internal clock speed: 333MHz 32-bit floating point DSP Max. performance: 2000MFLOPS



<AD/DA converter>
AK4620B
ADC Signal/(Noise+Distortion): 100dB
ADC Dynamic range, S/N: 113dB
DAC Signal/(Noise+Distortion): 97dB
DAC Dynamic range, S/N: 115dB

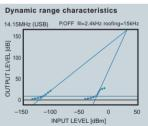
Double-conversion superheterodyne dramatically improves inband IMD

The IC-7410 employs a double conversion superheterodyne system which has an image rejection mixer for the 2nd mixer stage. When compared to a typical triple-conversion system, the double-conversion system dramatically reduces signal distortion and provides a high-fidelity RF signal to the DSP processor.



+30dBm third-order intercept point (IP3) in 14MHz

Icom's analog RF circuit experience over a number of years combined with the latest DSP software technology results in +30dBm IP3 equivalent to the IC-7600. Even in tough RF conditions, such as interference by broadcast stations or strong neighbouring ham stations, a weak signal can be clearly received by the IC-7410.



Three first IF filters (3/6/15kHz)

The IC-7410 comes with a built-in 15kHz 1st IF filter and can accept up to two optional filters (3kHz FL-431 and 6kHz FL-430). By changing the first IF filter width according to the operating mode, the desired signal is protected from the influence of nearby strong stations. The 3kHz first IF filter is especially effective in the CW and SSB modes. (Fixed for 15kHz in FM mode.)



High frequency stability

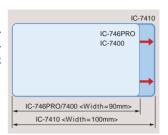
A high stability TCXO crystal oscillator provides ±0.5ppm of high frequency stability over a wide temperature range (0°C to +50°C). This allows for a long stable operating time in modes such as RTTY.

FEATURES

Large, Multi-function LCD

The display increases in width from the IC-746PRO/7400. The large multifunction LCD shows frequency, 9-character channel name, channel number, multi functional meter (includes S-meter, RF output, SWR and ALC level). The dot-matrix portion of the LCD shows the following items:

- Channel name
- Function key assignment
- Band scope
- RTTY decoder screen
- · Memory keyer contents
- Graphical SWR scale



Simple band scope

The built-in simple band scope shows the band condition at a glance and is handy for searching for active stations.

RTTY demodulator and decoder

The built-in RTTY demodulator and decoder allow you to instantly read an RTTY message on the display. No external units or PC required. The built-in tuning indicator visually helps in critical tuning.

Ample CW functions

All of the following CW capabilities are included in the IC-7410:

- Large CW PITCH knob and independent BK-IN (break-in) delay knob improve operating efficiency
- CW wave form controlled by the DSP
- 4 keyer channels with 70 characters of transmit memory per channel
- Multi-function electronic keyer with adjustable keying speed from 6–48 wpm, dot-dash ratio from 1:1:2.8 to 1:1:4.5 and paddle polarity
- Bug keyer and full break-in function
- Continuously adjustable CW pitch control from 300-900Hz
- Double key jacks (Front and rear panels) CW reverse

Built-in antenna tuner

The internal antenna tuner covers from 1.9MHz to 50MHz and automatically tunes for low SWR. Variable capacitors provide higher accuracy than a typical mechanical relay tuner. Once you transmit on a frequency, the tuner can instantly retune the frequency using its built-in memory.

USB connector for PC control

The IC-7410 has a standard type B USB connector and can be connected to a PC. Modulation input, audio output, RTTY demodulator output and CI-V command can be controlled via the USB cable. Also, the conventional CI-V remote control jack is built in to the IC-7410.



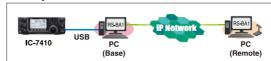
Large heat sink

When compared to the IC-746PRO/7400, the IC-7410's large heat sink improves heat dissipation. Even during long hours of heavy-duty cycle operation, the IC-7410 provides stable output power.



Optional RS-BA1 IP remote control software

The optional RS-BA1 allows you to use the IC-7410 from another room using your home network or even from a remote location over the Internet. Most settings such as filter width, AGC constant, etc, can be controlled from your PC.






FEATURES

Other outstanding features

- Built-in voice synthesizer announces operating frequency, mode and S-meter level
- User programmable band edge beep (Can be disabled)
- VSC (Voice Squelch Control) function
- RF speech compressor
- Microphone equalizer and adjustable transmit bandwidth
- Two preamplifier types: Preamp 1: Increases low level signal improving intermodulation characteristics, Preamp 2: High gain preamplifier
- 20dB built-in attenuator
- Audio equalizer function
- CTCSS and DTCS tone encoder and decoder
- Triple band stacking register
- Quick split function and frequency lock function
- RIT and ⊿Tx variable up to ±9.999kHz
- SSB/CW synchronous tuning automatically shifts the carrier point when switching between CW and LSB/USB modes
- 1Hz pitch tuning and display
- ullet Program scan, memory scan, select memory scan, mode select scan and Δf scan
- Automatic tuning steps
- AH-4 control circuit
- Large independent MIC/RF power and Notch knobs

REAR PANEL



- (1) Tuner Socket
- (2) DC Power Socket
- (3) Ground Terminal
- (4) Antenna Connectors
- (5) Key Jack
- (6) ALC Input Jack
- (7) Send Control Jack
- (8) Accessory Socket
- (9) CI-V Remote Control Jack
- 10 USB Connector
- (1) External Speaker Jack

SPECIFICATIONS

Unwanted sideband

• Microphone connector

: More than 55dB

: 8-pin connector (600Ω)

Specifications described below are target values. They may be subject to change.

■ GENERAL ■ RECEIVER Frequency range*1 • Intermediate frequencies : 64.455MHz, 36kHz USA version (#02) Sensitivity Rx 0.030-60.000MHz*2 SSB, CW (10dB S/N) Tx 1.800- 1.999MHz 3.500- 3.999MHz 1.8-29.999MHz 0.16µV typ.*3 5.255- 5.405MHz*2 7.000- 7.300MHz 50MHz 0.13µV typ.*4 10.100-10.150MHz 14.000-14.350MHz AM (10dB S/N) 18.068-18.168MHz 21.000-21.450MHz 0.5-1.799MHz 12.6µV typ.*3 24.890-24.990MHz 28.000-29.700MHz 1.8-29.999MHz 2.0µV typ.*3 50.000-54.000MHz 1.6µV typ.*4 50MHz Europe version (#03), Europe-1 version (#04) FM (12dB SINAD) Rx 0.030-60.000MHz*2 $0.50\mu V \text{ typ.*}^3$ 28-29.7MHz Tx 1.810- 1.999MHz 3.500- 3.800MHz 50MHz 0.32µV typ.*4 7.000- 7.100MHz (EUR version) *3 Preamp 1 ON *4 Preamp 2 ON 7.000- 7.200MHz (EUR-1 version) · Squelch sensitivity (preamp: ON, threshold): 10.100-10.150MHz 14.000-14.350MHz Less than 0.3µV FM 18.068-18.168MHz 21.000-21.450MHz SSB Less than 5.6µV 24.890-24.990MHz 28.000-29.700MHz Selectivity 50.000-52.000MHz SSB More than 2.4kHz/-6dB *1 Frequency coverage depends on version. (BW: 2.4kHz, sharp) Less than 3.4kHz/-40dB *2 Some frequency bands are not guaranteed. More than 500Hz/-6dB CW Mode : USB, LSB, CW, RTTY (FSK), (BW: 500Hz, sharp) Less than 700Hz/-40dB FM, AM RTTY (BW: 350Hz sharp) More than 500Hz/-6dB • No. of memory channels : 101 Ch Less than 800Hz/-40dB (99 regular Ch, 2 scan edges) AM (BW: 6kHz) More than 6.0kHz/-6dB • Power supply requirement : 13.8V DC ±15 % Less than 10.0kHz/-40dB · Operating temp. range : 0°C to +50°C; +32°F to +122°F FM (BW: 15kHz) More than 12.0kHz/-6dB · Frequency stability : Less than ±0.5ppm (0°C to +50°C) Less than 22.0kHz/-40dB • Current drain (at 13.8V DC) • Spurious and image rejection : More than 70dB Transmit Max. power 23A : More than 2.0W at 10% distortion • Audio output power Receive Max audio 3 0A (at 13.8V DC) with an 8Ω load Stand-by 2.2A • External SP connector : 2-conductor 3.5 (d) mm ($^{1}\!/_{\!4}{}'')$ /8 $\!\Omega$ Antenna connector : SO-239 (50Ω)×2 • RIT variable range : ±9.999kHz 315×116×343 mm • Dimensions (W×H×D) PHONES connector : 3-conductor 3.5 (d) mm (1/8") 12.4×4.57×13.5 in (projections not included) • Weight (approx.) : 10.2kg; 22.5lb **■ ANTENNA TUNER** · Matching range **■ TRANSMITTER** HF bands 16.7 Ω to 150 Ω unbalanced*1 · Modulation system 20Ω to 125Ω unbalanced*2 50MHz band SSB Digital PSN modulation *1 VSWR : Less than 1:3 *2 VSWR Less than 1:2.5 Digital low power modulation AM • Minimum operating power : FM Digital phase modulation HF bands 8W Output power 50MHz band 15W SSB, CW, RTTY, FM 2-100W : VSWR Less than 1:1.5 Tuning quality 2-27W (Motor stopped) • Spurious emissions (Unwanted emission): • Insertion loss 1.8MHz : Less than 1.2dB Other band (except for 1.8MHz) Less than 1.0dB 1.8-29.995MHz Less than -50dB (Matched at 100W output) 50MHz Less than -63dB Carrier suppression : More than 40dB

OPTIONS

■ HAND MICROPHONE

HM-36 : Same as supplied with the radio.

■ DESKTOP MICROPHONE

SM-30 : Compact, lightweight electret microphone with low cut function.

SM-50 : Dynamic microphone. Includes [UP]/[DOWN] switches and low cut function.

■ EXTERNAL SPEAKERS

SP-21 : $132\times111\times287$ mm (W×H×D, projections not included) Max. input 5W, 8Ω SP-23 : $145\times111\times282.5$ mm (W×H×D, projections not included) Max. input 5W, 8Ω

■ DC POWER SUPPLY

PS-126 : Output: 13.8V DC, 25A max. 94×111×287 mm (W×H×D, projections not included)

■ HF+50 MHz AUTOMATIC ANTENNA TUNER

AH-4 : Covers 3.5–50 MHz with a 7 m (23 ft) or longer wire antenna.

■ ANTENNA ELEMENT

AH-2b : 2.5m mobile antenna element for use with AH-4. 7–30 MHz can be tuned.

■ 1st IF FILTERS

FL-430 : 6kHz 1st IF filter for HF/50MHz band. FL-431 : 3kHz 1st IF filter for HF/50MHz band.

■ CI-V LEVEL CONVERTER

CT-17 : For remote transceiver control from a PC equipped with an RS-232C port.

■ IP REMOTE CONTROL SOFTWARE

RS-BA1 : For IP remote transceiver control from a PC.

■ HF+50 MHz 1 kW HF LINEAR AMPLIFIER

IC-PW1/EURO: Covers all HF and 50 MHz bands, provides 1 kW output. Automatic antenna tuner and compact detachable controller are standard. 2 exciter inputs are available.


■ CABLE ADAPTER

OPC-599 : Converts 13-pin ACC connector to 7-pin + 8-pin ACC connector for connection with IC-PW1/EURO.

■ CARRYING HANDLE

MB-123 : Same as supplied with the radio.







RS-BA1 screen example

Icom, Icom Inc. and the Icom logo are registered trademarks of Icom Incorporated (Japan) in the United States, the United Kingdom, Germany, France, Spain, Russia, Japan and/or other countries. All other trademarks are the properties of their respective holders.

Icom Inc.

1-1-32 Kami-minami, Hirano-ku, Osaka 547-0003 Japan

www.icom.co.jp/world